

## IRISH CATTLE AND SHEEP FARMERS' ASSOCIATION

### About ICSA



#### Overview

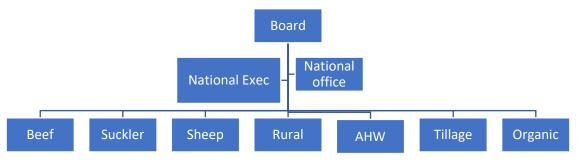
- 10,000 members, mostly cattle & sheep farmers; many in arrears with membership
- Independent association, social partners, lobby nationally & EU
- Key concerns include CAP & EU agricultural policy, cattle and sheep farm viability, rural development issues

#### Structure

- National office Portlaoise with F/T Staff
- Board, National Executive, 7 Commodity Committees, County Execs
- Elected president, committee chairs, board

#### Value Proposition

- Representation on individual issues with Govt agencies, Penalty appeals, TB outbreaks
- Lobby for CAP funding & Govt Supports
- Lobby for better taxation
- Defend the industry in the media and with decision makers
- Provide market knowledge and information about beef and lamb prices and input costs
- Give exposure to technical knowledge
- Social linkages meet fellow farmers, help those with mental health issues, provide networking opportunities.
- Build bridges between business and farmers AXA, Solar panels, input suppliers





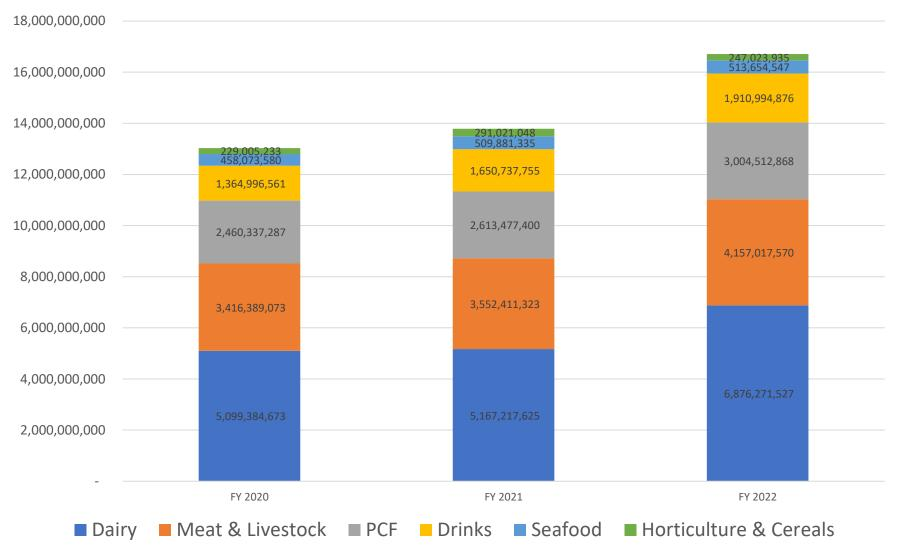
ICSA at a meeting in Brussels with Farm Europe – Brussels based think tank/ lobby group which ICSA is the only Irish member





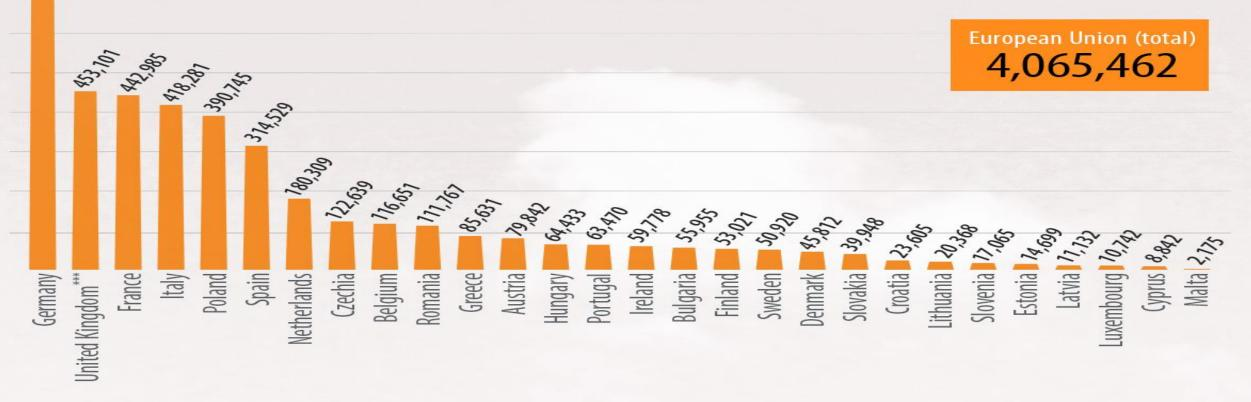


#### Value of Irish Agfood Exports 2020-2022 €



## Total greenhouse gases emissions per EU country in 2019

[kilotonnes CO<sub>2</sub> equivalent\*\*]



\* All sectors excluding land use, land-use change and forestry (LULUCF)

\*\* CO2, N2O in CO2 equivalent, CH4 in CO2 equivalent, HFC in CO2 equivalent, PFC in CO2 equivalent, SF6 in CO2 equivalent, NF3 in CO2 equivalent

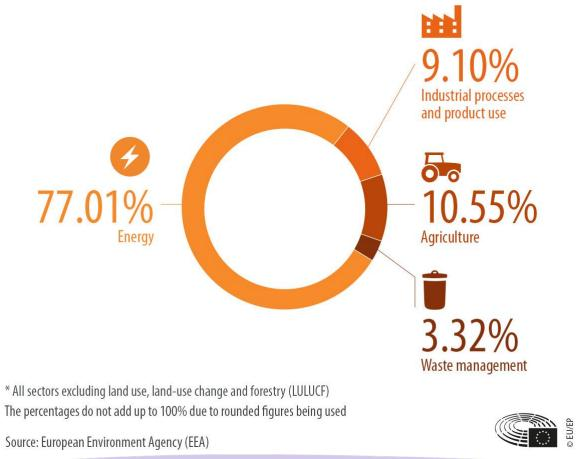
\*\*\*The UK was still part of the EU in 2019

Source: United Nations Framework Convention on Climate Change (UNFCCC)

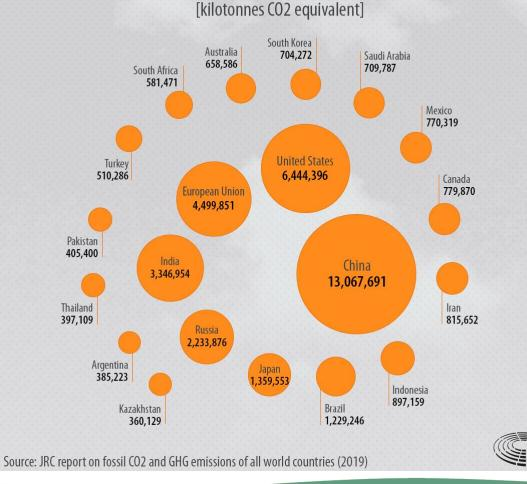




# Greenhouse gas emissions in the EU by sector\* in 2019



## Top greenhouse gases emitters in the world in 2015





# Eu Green Deal Farm to Fork Strategy EU Biodiversity Strategy EU Fit for 55

EU Response

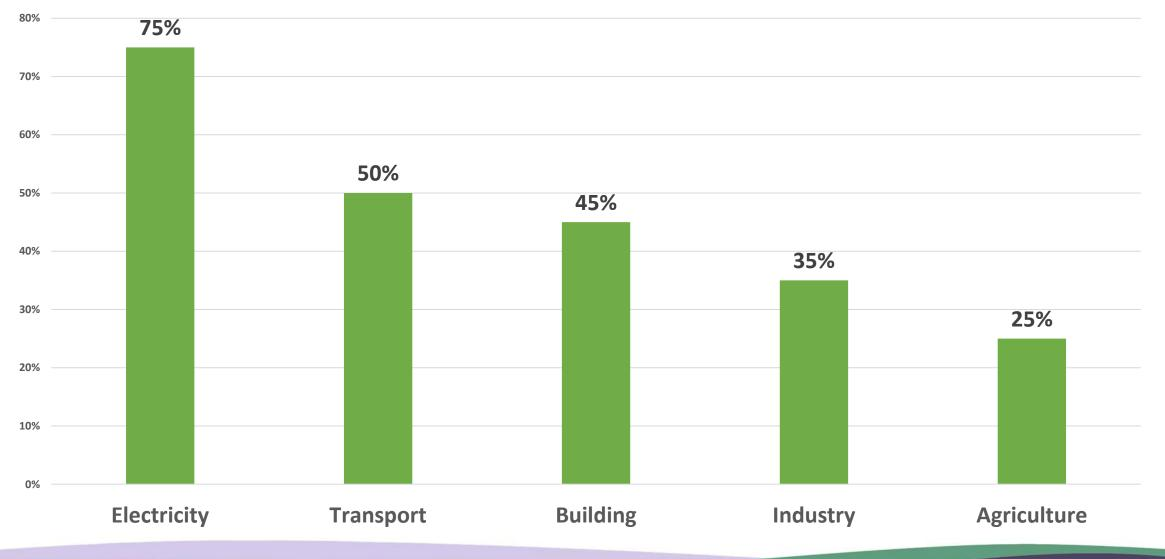


## EU Binding Targets

- ETS: 43% reduction by 2030 compared to 2005
- ESR: 30% reduction by 2030 compared to 2005
- EU Fit For 55: Climate neutrality by 2050; 55% Net GHGs reduction by 2030 compared to 1990



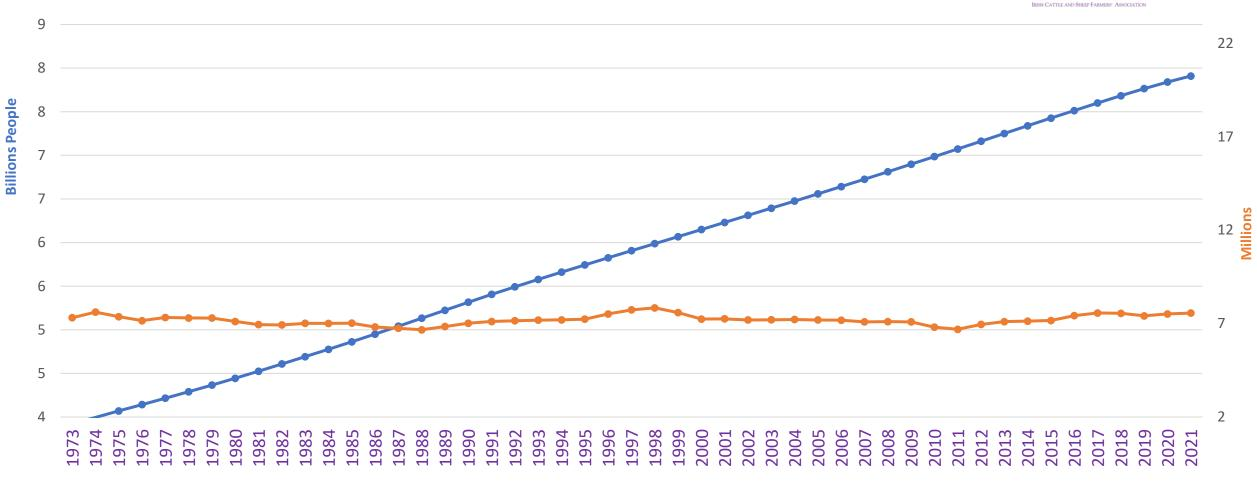
#### Ireland Climate Action Plan -Emission Reductions by %



## Beefvision group



### **Growth in World Population V Growth in National Herd**



----WORLD POPULATION

---- IRISH CATTLE HERD



#### Key Challenges

- Climate targets leading to calls for cut in cow numbers; reduced slaughter age
- Other environmental pressures include biodiversity, water, peatlands
- Animal welfare demands and EU proposals threaten live exports
- Economic difficulties of beef production systems
- Labour shortages especially on dairy farms at calving time
- Beef quality of dairy calves is poor and difficult to feed efficiently for beef

#### **The Beef Farmer Preference**

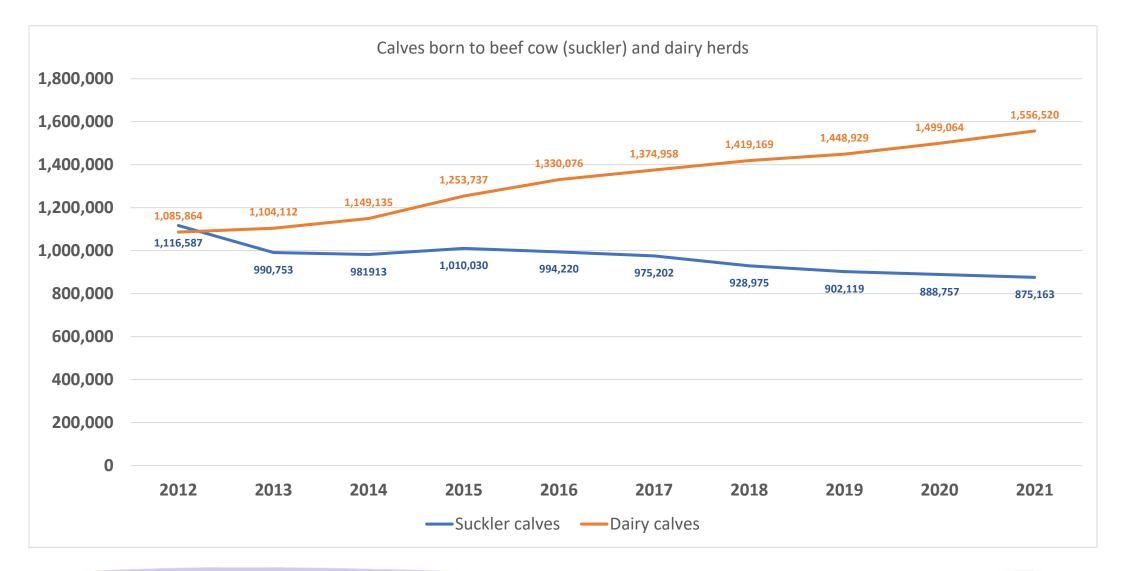




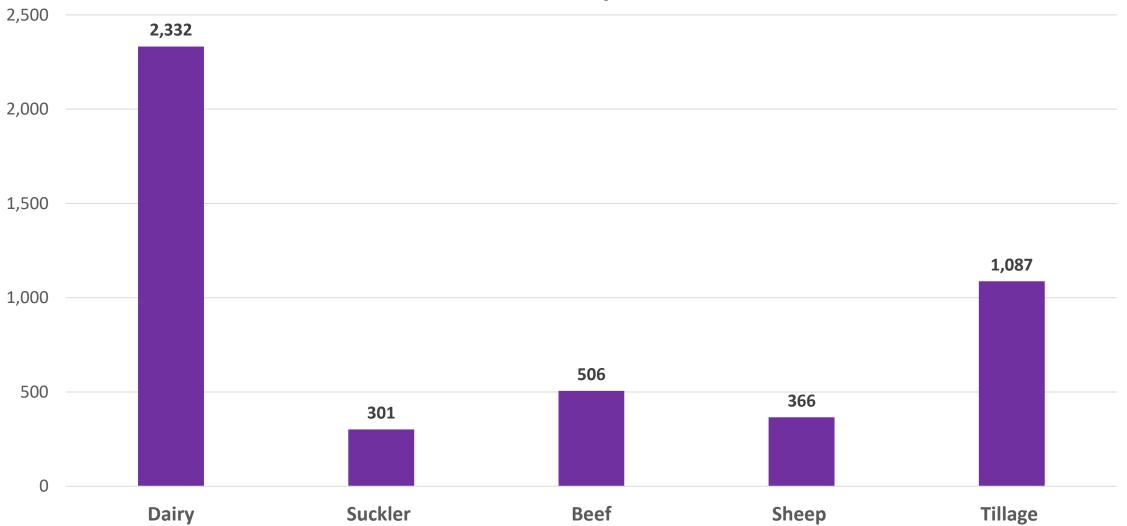
What do you think??

#### Growth in Dairy Herd, Decline in Beef Cow Herd





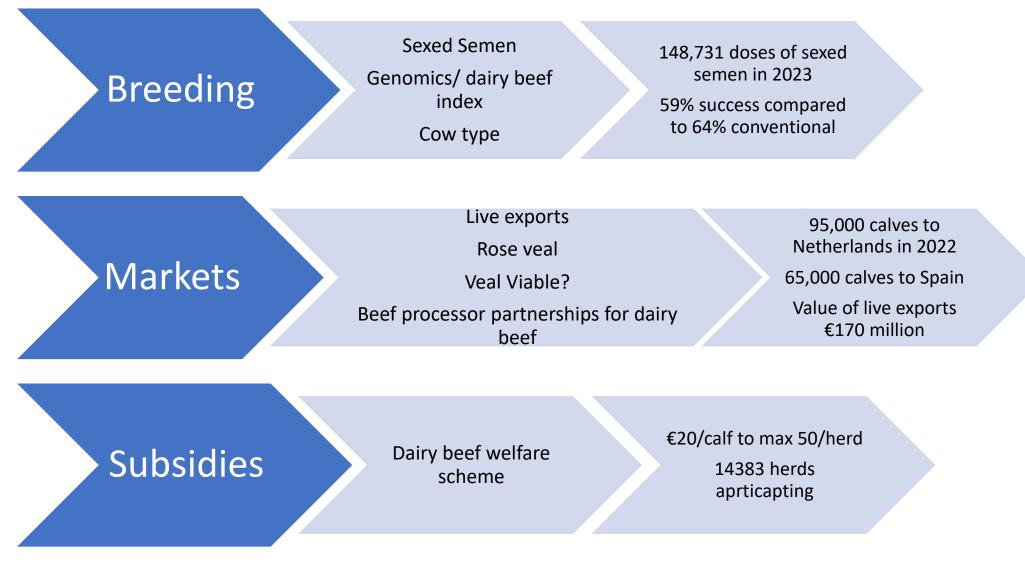




#### Farm Income €/Ha 2022

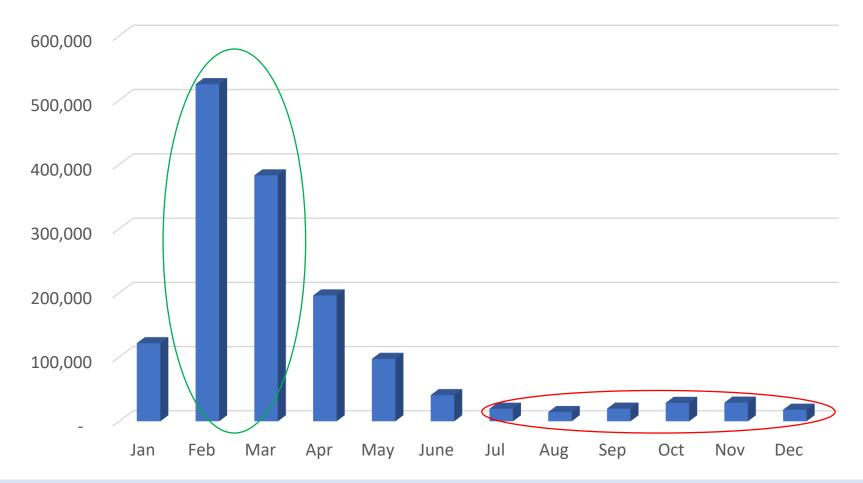


#### **Strategies for Dairy Beef**





#### **2022** Calving By Month for Dairy cows



60% calved in 2 months – February and March: Good for Dairy farmers, problem for veal systems

Source: DAFM AIM Bovine Statistics Report 2022

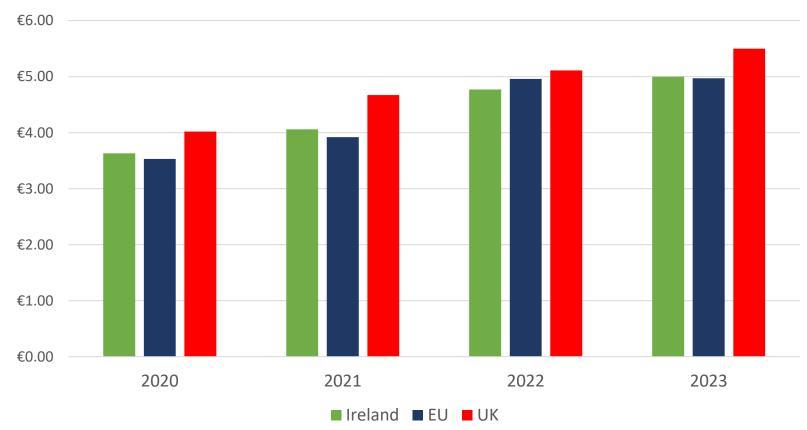


#### Irish Cattle Breeding Federation

- Index based approach to breeding using billions of data points
- Indexes give predictions of animal's genetic potential in many different important traits such as milk yield, conformation, docility, calving difficulty etc
- Data collected from milk recording, mart sales info, slaughter plant data, farmer surveys
- Next generation is genomic proofs based on DNA programmes
- National genotyping programme
- Leading to Commercial Beef Value Indexes being available for every calf/ store sold in a mart etc



#### Factory Beef Price paid to Farmer €/kg carcass -R3 Steer/ Y Bull



#### However:

Beef prices down 70c/kg since spring Differential between Irish and British prices is now €1/kg carcass Irish factories pay on conformation – O3 steer is 18c/kg less than R3 steer O-3 steer is 24c/kg less and doesn't get 20c/kg QA bonus (so 44c/kg less than R3 animal) Farmers and Processors prefer these suckler type cattle



## So Keep in Touch

www.icsaireland.ie

X @ICSAIreland @EddiePunch



#### ICSA

## Thank you for your attention